AGENT BANKING RECORDS SOFTWARE

USER GUIDE

2ND FEB 2022

Table of Contents

1.0. Introduction	3
2.0. How to create a partner company	4
3.0 How to create an account	5
3.1 Creating commission structures	5
3.2. Creating an Investment	7
3.3. Creating expenses	7
4.0 Making transactions	8
5.0 creating other users	9
5.0 creating other users	9

1.0. Introduction

This is an agent banking software, it is written to store the records of people that do agent banking for Telecom and Banks and any other business. It also helps the owner to know how much commissions are accumulating as transactions are going on, it's a replica of the books that they use, it can help the owner to know how much float and cash is in each account at any time of the day.

Visit https://agent.co.ug/

Click here to login
Use this Demo for learning and knowing how better the system works

AGENT BANKING RECORDS SOFTWARE		Login Register	
	Login		il address you used to as admin.
Email address Pazaword	astey7520:tuvies@gmail.com		ellers, it is the email admin assigned to you
	Gamember Ne Forget, Year Password?		
		Default	password is: user123

2.0. How to create a partner company

A partner company is like MTN Uganda Limited, DTB bank, Centenary Bank, etc.



	Create a new company	×	
Patner companies	Compnay name		
A Anteserine company	MTN UGANDA LIMITED		
	Company logo		Step: 2
MTN	Save company		Step. 2
Money			
WTW LIGHTER LINETED			

3.0 How to create an account

An account is a number that belongs to that company. For example the MTN mobile money Line, the Centenary Bank account, etc. A person may have more than one account under one company. An account name is the name under which a particular account is registered. The name that shows in transaction SMS. You may choose to use a different account name as long as you will not be misled by the naming

Create a new account	PATNERING COMPANIES	
Select Company	COMMISSION STRUCTURE	
MTN UGANDA LIMITED		×
Account Name	THRESH-HOLD AMOUNT	
E.g. Agent Company Limited		
Account Number		
Eg 0772123456		

3.1 Creating commission structures

A commission structure are ranges of money for which a certain amount of commission is given after a particular transaction. E.g. If you make a withdraw of UGX 50,000 you get a commission of UGX 450

Add commission dt the structure value, simplifier a new ensure, it will activisate dt the structure value, simplifier a new ensure, it will activisate the structure value, simplifier a new ensure, it will activisate THESH-HOLD AMOUNT Commission THESH-HOLD AMOUNT 5.001 50.002 360 450 300 0 Forticaler Action Forticaler	commission Structure						IERING COMPANIES DUNTS		
Concerny Min Max With Click here Utilities Other services Particular Action			factors a new	emount, it wi	Laufer speciate				
		CALCORD IN D		<u> </u>		THE	SH-HOLD AMOUNT		
5.001 50.000 360 450 300 0 Remove			Max	Witness	Click here	Utilities	Other services	Particular	Action
	Company	Min							

If a company has the same commission structure like an already created company, you can simply re-use the settings for the already created.

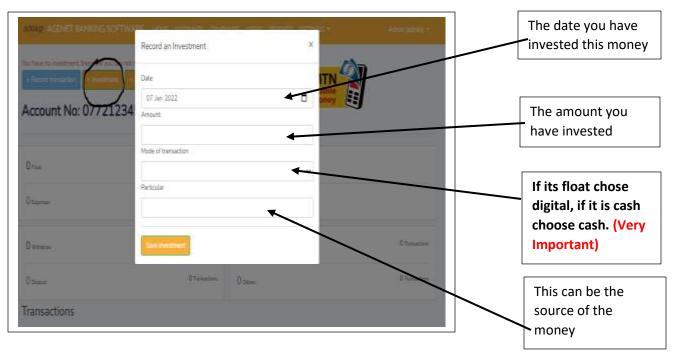
All accounts under that company obey the same commission's settings



NB: Make sure you do not skip a range of amounts while setting up the commissions.

3.2. Creating an Investment

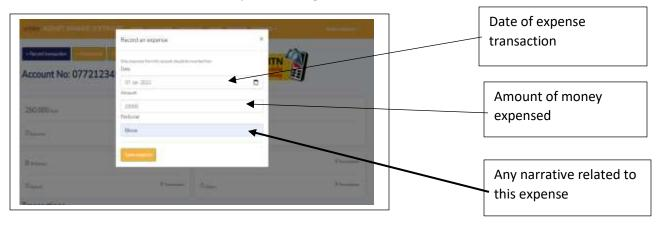
An investment is money that you are putting in your business, it can be in form of cash or in form digital (float). If you have no investment, you cannot make a transaction



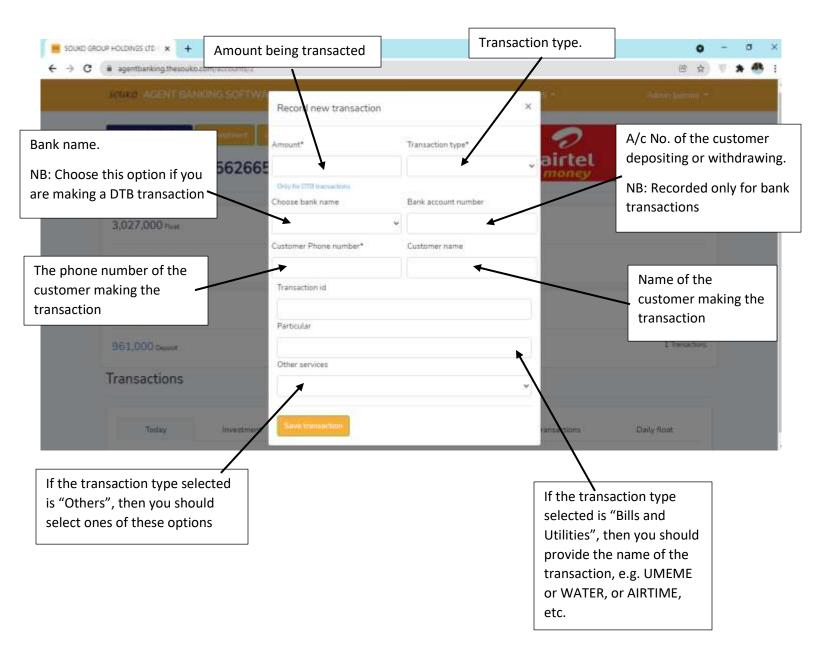
NB: Investment records made by the admin are verified by default, but those made by the teller require that the admin approves them before they can take effect

3.3. Creating expenses

If money leaves the account without going through the transaction procedure, it should be recorded as an expense. For example if you are using cash to buy float, first record it as an expense, and when you receive the float, you record it as investment. Or if you use money to buy food or any other thing. Do not record and expense that is not from the account money, all money recorded as expenses MUST have been investment at a certain time otherwise you have negatives.



4.0 Making transactions



5.0 creating other users

Outside the admin, other users (the tellers) can also interact with the system, the only thing that they see and work with are the accounts that are assigned to them, they can also record investments and expenses but those have to be approved by the admin.

	RE HOME ACCOUNTS	COMPANIES USERS REPORTS	SETTINGS -	Admin (admin) 🔻
Create new user				
Name				
Teller 1				
Username				
teller1				
User type				
Cashier				~
Select accounts				
DEMO ACCOUNT LIMITED				^
				-
Save user				